

# **Heradesign**. Product Catalogue





# **Knauf AMF**

Complete system solutions expertise for the modular ceiling — from one source with strong product brands.





# HERADESIGN® — "creative and diversely-unconventional"

This is how sustainable acoustics look.

The high quality wood wool acoustic solutions open up an almost infinite variety of designs and make an essential contribution to creating ecological, liveable rooms.



#### Introduction


Acoustics	07
<u>Timeline</u>	08
Sustainability	1(
Product properties	13
References	14-2
Product Range	22
Oalasse	_
Colours	24
Droduata	
Products	
HERADESIGN® macro	27
HERADESIGN® fine	28
HERADESIGN® superfine	29
HERADESIGN® micro	30
HERADESIGN® plano	3
Product Range A2	32
Product Range plus	34
Systems	
Baffles	38
Ceiling rafts	4(
Grid installation system	4
dia installation system	- 4
Constructions	
Screw mounting onto wood laths	44
Screw mounting onto CD sections	45
Suspended ceiling with visible T-sections	46
Suspended ceiling with concealed T-sections	47
Knauf AMF grid systems	48
Concealed T-profile VK-10	49
Wall mounting with HERADESIGN® holding profiles	50
Landa Hallana Safanna allan	
Installation information	52
Custom advas	
System edges	56
Customera	
<u>Customer quotes</u>	58

# worldwide ceiling systems wall mounting architecture acoustics design sustainable timeless nature acoustic solutions









# Sustainable acoustic solutions for feel-good rooms



The demand for a positive environment that is worth living in is higher than ever before. This forms the blueprint for architects, planners and building owners all over the world. It is our job to provide them with products that enable them to fulfil this challenge.

With the high-quality **HERADESIGN®** acoustic solutions, made of ecologically sound materials and with a focus on functionality and in an almost unlimited variety of design options, we are making a conscious contribution to creating contemporary living spaces.

HERADESIGN®.
That's what sustainable acoustics look like.





# room atmosphere acoustics relaxation well-being entertainment

HERADESIGN® acoustic solutions reduce all disturbing background noise. Well, almost all, as there can be sources of noise that even we are powerless to control. Not all nuisances are obvious nor do they all result from noise. For a pleasant, positive room ambience it is not only important what we hear, but in particular what we feel.

HERADESIGN® has been dealing with the complexities of acoustics for decades. Besides the study of noise and acoustics, for us this means the development of sustainable, acoustically optimised solutions. Acoustics is one of the most important factors affecting the well-being, mood and temper of people – even if they are not aware of it.

Under the product brand HERADESIGN®, Knauf AMF produces, develops and distributes high-class acoustic systems based on wood wool for ceiling and wall installations. These excel through a unique, timeless design character and a multitude of creative options. The high quality and 'warm' character of the wood wool structure makes our products unmistakable. A wealth of knowledge, decades of experience and the company's traditional origins combine to provide outstanding acoustic solutions that improve well-being as well as performance. Relaxation and concentration lead to success!

The main fields of application of the HERADESIGN® acoustic systems are education, sports, office, infrastructure, entertainment and recreational facilities.

In this Product Catalogue you can learn more about the variety of our products, their outstanding sound absorption values and the design options of HERADESIGN® acoustic solutions.





1935

1976

1908 1920

1940

1945

1950

1955

1960

Airport terminal, Aruba Airport, 1976

1965

1975

1980



Club hall of the football club Ajax Amsterdam, 1935



# Timelessly modern and in demand worldwide

Success stories like the story of the magnesite bonded wood wool panel are always a combination of a clear vision, innovation and consistency. Introduced as a revolutionary building product in 1908, the wood wool panel has undergone a dramatic development. With the first steps towards function and design, the path to becoming a cult object began in 1935. From Japan to America, from Finland to South Africa, it was and still is the eye-catcher in many well-known buildings, and not only on the ceiling. Highly functional and timelessly attractive, it has stood the tests of changing architectural styles and functional requirements.

HERADESIGN®, with headquarters in Ferndorf, Austria, has been a brand of Knauf AMF Deckensysteme GmbH since 2013.



2005 2012

1985 1990 1995 2000 2010 2011 2013 2014 2015 2016



Erasmus University, Rotterdam



Rhein-Waal University

























# "In the green zone"

By using high-quality raw materials and innovative production technologies, **HERADESIGN®** wood wool acoustic panels offer a multitude of design possibilities and applications.

Thanks to their outstanding sound absorption, as well as the use of sustainable materials and technologies, the **HERADESIGN®** acoustic solutions make a major contribution to the improvement of the ambience of a room. They increase well-being and, as a result, improve concentration, efficiency and performance.

**HERADESIGN®** acoustic solutions are ecologically sound and completely harmless as regards building biology. Acoustics and design with a clear, "green conscience"!







# Sustainable. Functional.

Wood, water and magnesite are the principal components of HERADESIGN® acoustic panels — so they have a completely neutral biological footprint. HERADESIGN®'s magnesite bonded wood wool panels are natural products and so ideal for modern lifestyles.

HERADESIGN® acoustic panels can last more than 80 years in buildings. Should it one day be necessary: magnesite bonded wood wool panels can be disposed of easily or recycled.





#### Open and smooth surface texture

Only with the technologies and quality standards developed by HERADESIGN® is it possible to create open, smooth and lightweight surface textures with a simultaneously low quantity of binding agents. This unique structure gives the panels an exquisite and exclusive character and means they can be used in high-quality interior applications.



#### Dimensional accuracy and tolerances

The sheet forming technology exclusive to **HERADESIGN®** means a standard thickness deviation of only +/- 1 mm.



#### A variety of edge designs

The production technology and binding agent make exact and high-quality edge designs compatible with almost all ceiling systems and profiles on the market.



#### Sound absorption

In addition to decorative applications in wall and ceiling constructions, HERADESIGN® acoustic panels can reach sound absorption values of up to  $\alpha_{\rm w}=1.0.$ 



#### Fire resistance – non-combustibility (A2)

HERADESIGN® acoustic panels have a standard B – s1, d0 fire resistance class. In addition, HERADESIGN® *superfine A2* and HERADESIGN® *fine A2* are available in fire resistance class A2 – s1, d0!



#### High mechanical strength

Crash test with 90 km/h – HERADESIGN® acoustic panels pass the ball-impact test to DIN 18032 and EN 13964 with flying colours! This is also a result of using magnesite as a binding agent, which guarantees both durable fibre elasticity and solidity.



#### Long lifespan

Suitable for indoor conditions with relative air humidity of up to 90%. Magnesite protects the wood cells against ageing and fungal attack.



#### Humidity and climate regulation

Magnesite is recognised as a hygroscopic and biologically sound binding agent. This means that in addition to their acoustic and decorative properties, HERADESIGN® acoustic panels also regulate room humidity and climate.



#### Low shrinkage

HERADESIGN® acoustic panels are delivered with optimally balanced moisture content and will therefore shrink only 1 mm after installation. As a result, ceiling joints remain practically invisible.



#### Nature meets modern living

In addition to having received the "building biology harmlessness" certificate (Institute for Building Biology in Rosenheim), **HERADESIGN®** has a sustainability and conservation policy regarding product technology and raw material use (EPD – AUB Environmental Product Declaration acc. to EN ISO 14025).



# High-quality and sustainable raw materials


In magnesite, HERADESIGN® has found the ideal binding agent for wood fibres. Magnesite protects the fibres and maintains their flexibility. Furthermore, only wood from sustainable Austrian forestry is used for the manufacturing process (PEFC and FSC ™ certified).



#### Product portfolio

HERADESIGN® is the only manufacturer of visible wood wool applications that also offers decorative sealed pored surfaces in addition to the classic fibre surfaces.








From sensual to exotic, from classical to plain, from extravagant to subtle: HERADESIGN®'s many national and international reference properties can be described in a number of ways. They all have one thing in common: they have all used a sophisticated product range which can adapt to different styles and demands worldwide. Draw inspiration from a trip through a world of previously unimagined design possibilities.









- ① Erasmus University, Rotterdam, the Netherlands, HERADESIGN® superfine
  ② Bartle Bogle Hegarty, London HQ, England, HERADESIGN® superfine
  ③ Atrium University of Lublin, Poland, HERADESIGN® superfine
  ④ McDonald's, Paris, France, HERADESIGN® superfine
  ⑤ University of Lucerne, Switzerland, HERADESIGN® superfine





- ① Primary school, Bentwisch, Germany, HERADESIGN® superfine ② VillAma, Turku, Finland, HERADESIGN® superfine ③ Leiden University, the Netherlands, HERADESIGN® fine























- ① Fitness centre, Olympic Swimming Pool, Munich, Germany, HERADESIGN® superfine
  ② Muffat Hall, Munich, Germany, HERADESIGN® superfine
  ③ Sports Hall, Bieruń, Poland, HERADESIGN® superfine
  ④ engelbert strauss GmbH, Hockenheim, Germany, HERADESIGN® superfine
  ⑤ AachenMünchener, Germany, HERADESIGN® fine

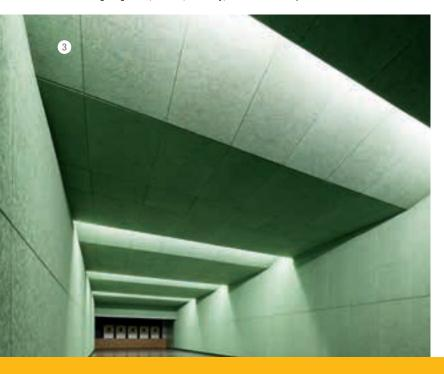








- ① Sophia Revalidation Centre, the Hague, the Netherlands, HERADESIGN® fine ② Showroom Jolo Fashion, the Netherlands, HERADESIGN® fine ③ Shooting range HSG, Munich, Germany, HERADESIGN® superfine





# HERADESIGN® acoustic solutions

Have you seen the ribbon in the HERADESIGN® logo? It stands for the infinite variety of acoustic solutions HERADESIGN® offers. Whether they are used for ceilings or walls, with a characteristic wood wool appearance, or whether you prefer a neutral, colourful or rather a natural look, for acoustics all over the room or focussed on a specific area ... the options are endless!

		P	roduct Range				
			macro	fine	superfine	micro	plano
		600 x 600 mm	•	•	•	•	•
Nominal size mm		625 x 625 mm	-	•	•	•	-
(further sizes on reque	st)	1200 x 600 mm	•	•	•	•	•
		1250 x 625 mm	-	•	•	•	-
		15 mm	-	•	•	_	-
	1-layer	25 mm	•	•	•	•	•
		35 mm	-	•	•	•	-
Panel thicknesses		40 mm (15/25)	-	-	-	-	-
	2 lover	50 mm (25/25)	-	-	-	_	_
2-layer	z-layei	55 mm (15/40)	-	-	-	_	_
	65 mm (25/40)	-	_	-	_	-	
Reaction to fire accord	ding to EN 13501-	1: B-s1, d0	•	•	•	•	•
Reaction to fire accord	ding to EN 13501-	1: A2-s1, d0	-	_	_	_	-
Sound absorption val	ie						
Weighted sound absor	ption coefficient $lpha$	w	up to 0.70	up to 0.90	up to 1.00	up to 0.55	up to 0.35
Noise reduction coefficient NRC		up to 0.75	up to 0.95	up to 1.00	up to 0.60	up to 0.35	
Product declaration							
WW-EN 13168-L3-W2-T2-S3-P2-CS(10)200-Cl3		•	•	•	•	•	
WW-EN 13168-L3-W2	-T2-S3-P2-CS(10)	20-TR5-Cl3	-	-	-	-	-
Certificate of constan	cy of performance	)				0	751-CPR-209.
Standard colours					White, similar	to RAL 9010 / beig	e – natural ton
Areas of application				Suitable for rooms	s with constant rela	tive humidity of up	to 90%.



HERADESIGN® macro










HERADESIGN® HERADESIGN® plano




Product Range <i>A2</i>			
fine A2	superfine A2		
•	•		
-	-		
•	•		
-	-		
•	•		
•	•		
-	-		
-	-		
-	-		
-	-		
-	-		
_	-		
•	•		
up to 0.75	up to 0.95		
up to 0.75	up to 1.00		
•	•		
-	-		

Product Range <i>plus</i>				
macro plus	fine plus	superfine plus	micro plus	plano plus
-	-	_	-	-
-	-	-	-	-
•	•	•	•	•
-	-	_	-	-
_	_	_	_	_
_	-	_	_	_
-	-	_	-	-
•	•	•	•	•
•	•	•	•	•
•	•	•	•	•
•	•	•	•	•
•	•	•	•	•
•	•	•	•	•
-	•	•	-	-
up to 0.75	up to 0.85	up to 0.95	up to 0.35	up to 0.40
up to 0.85	up to 0.85	up to 0.95	up to 0.35	up to 0.45
-	-	-	-	-
•	•	•	•	•
0751-CPR-209.0-02				

(further shades available from colour systems such as RAL, NCS, BS or StoColor)






# Colours

It is not just the quality of acoustics which is important to us — we also offer great solutions aesthetic solutions. The typical, stable surface texture of the wood wool panels is perfect for creative design and colouring. An almost unlimited range of colours is available — you can choose almost any colour from popular colour systems such as RAL, NCS or StoColor.

Silicate paints based on potassium silicate and an organic binding agent are used to colour the HERADESIGN® acoustic panels in white, pastel shades or solid colours. What's more, great effects can be achieved with the twelve trendy metallic colours.

We also offer a special colour quality standard for application in indoor swimming pools, semi-external, etc.







- ① Rhein-Waal University, Kleve, Germany, HERADESIGN® superfine
  ② Klangwelten, Austria, HERADESIGN® fine
  ③ Therme Wien, Austria, photo credits: © Cathrine Stukhard, HERADESIGN® superfine










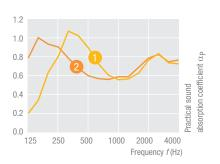
# HERADESIGN® macro

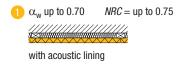
- 1-layer magnesite bonded wood wool acoustic panel (fibre width approx. 3 mm)
- Characteristic surface texture
- Building biology recommended

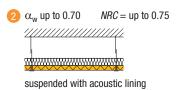


# Product range for HERADESIGN® macro

Nominal size mm (further sizes on request)		600 x 600 mm 1200 x 600 mm	
Thickness 1-layer		25 mm	
Weight kg/m²		12.4	
ABZ General Building Approval: Z-23.15-1562			
Reaction to fire according to EN 13501-1: B-s1, d0			
Special formats on request. Length of max. 2400 mm			










# HERADESIGN® fine

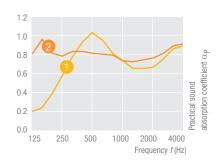
1-layer magnesite bonded wood wool acoustic panel (fibre width 2 mm)

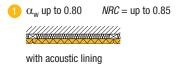
- Characteristic surface texture
- Building biology recommended

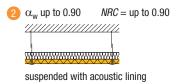


# Product range for HERADESIGN® fine

Nominal size mm		600 x 600 mm	
		625 x 625 mm	
(further sizes on request)		1200 x 600 mm	
		1250 x 625 mm	
		15 mm	
Thickness	1-layer	25 mm	
		35 mm	
		8.2 (15 mm)	
Weight kg/m²		12.4 (25 mm)	
		16.3 (35 mm)	
ABZ General Building Approval: Z-23.15-1562			
Reaction to fire according to EN 13501-1: B-s1, d0			
Special formats on request. Length of max. 2400 mm			










# HERADESIGN® superfine

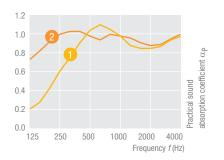
1-layer magnesite bonded wood wool acoustic panel (fibre width approx. 1 mm)

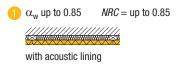
- Fine surface texture
- Building biology recommended

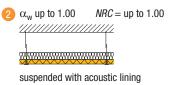


# Product range for HERADESIGN® superfine

Nominal size mm		600 x 600 mm	
		625 x 625 mm	
(further sizes on request)		1200 x 600 mm	
		1250 x 625 mm	
		15 mm	
Thickness	1-layer	25 mm	
		35 mm	
		7.8 (15 mm)	
Weight kg/m²		11.3 (25 mm)	
ABZ General Building Approval: Z-23.15-1562			
Reaction to fire according to EN 13501-1: B-s1, d0			
Special formats on request. Length of max. 2400 mm			









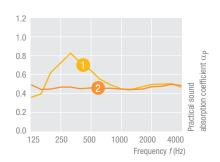
# HERADESIGN® micro

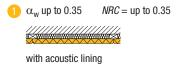
- 1-layer magnesite bonded wood wool acoustic panel
- Fine pored surface texture
- Building biology recommended

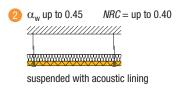


# Product range for HERADESIGN® micro

Nominal size mm		600 x 600 mm	
		625 x 625 mm	
(further sizes on request)	(further sizes on request)		
		1250 x 625 mm	
		25 mm	
Thickness	1-layer	35 mm	
Weight kg/m²		15.0 (25 mm)	
		19.0 (35 mm)	
ABZ General Building Approval: Z-23.15-1562			
Reaction to fire according to EN 13501-1: B-s1, d0			
Special formats on request. Length of max. 2400 mm			









# HERADESIGN® plano

1-layer magnesite bonded wood wool acoustic panel (fibre width approx. 1 mm)

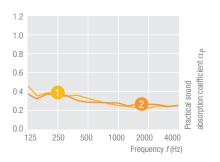
- Fine surface texture
- Building biology recommended



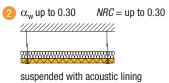
# Product range for HERADESIGN® plano

Nominal size mm (further sizes on request)		600 x 600 mm	
		1200 x 600 mm	
Thickness 1-layer		25 mm	
Weight kg/m²		15.0	
ABZ General Building Approval: Z-23.15-1562			
Reaction to fire according to EN 13501-1: B-s1, d0			
Special formats on request. Length of max. 2400 mm			

## Sound absorption values



1  $\alpha_{\rm W}$  up to 0.30 NRC = up to 0.30 with acoustic lining







# Product Range A2



Acoustic panel for increased fire resistance.

- Non-combustible wood wool: acoustic panel with reaction to fire according to DIN-EN 13501-1: A2-s1, d0
- Excellent acoustic properties
- Building biology recommended

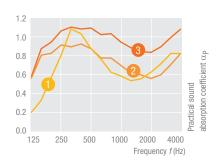


Nominal size mm (further sizes on request)		600 x 600 mm	
		1200 x 600 mm	
		15 mm	
Thickness	1-lagig	25 mm	
	fine A2	13.0 (15 mm)	
Woight ka/m²	IIIIe AZ	19.0 (25 mm)	
Weight kg/m²		12.0 (15 mm)	
	superfine A2	18.0 (25 mm)	
ABZ General Building Approval: Z-23.15-1562			
Reaction to fire according to EN 13501-1: A2-s1, d0			
Special formats on request. Length of max. 2400 mm			

# HERADESIGN® fine A2

HERADESIGN® superfine A2

Sound absorption values



- HERADESIGN® fine A2, 25 mm  $\alpha_{\rm W}$  up to 0.65 NRC = up to 0.70
- HERADESIGN® fine A2, 15 mm  $2 \alpha_{\rm W} \ \mbox{up to } 0.70 \ \ \textit{NRC} = \mbox{up to } 0.75$
- HERADESIGN® superfine, 25 mm  $\alpha_{\rm w}$  up to 0.95 NRC = up to 1.00



suspended with acoustic lining





# Product Range plus

Composite product consisting of a magnesite bonded wood wool acoustic panel and a mineral wool absorber

- Excellent sound absorption values
- Trickle protection
- Easier and faster installation



Wood wool acoustic panel. Available in the following surface textures:







HERADESIGN® fine plus



HERADESIGN® superfine plus



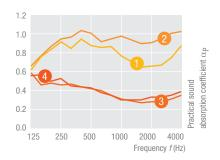
HERADESIGN® micro plus



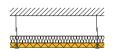
HERADESIGN® plano plus

#### Product Range plus


Nominal size mm		1200 x 600 mm
		40 mm (15/25 mm)
Thickness	2 lovers	50 mm (25/25 mm)
HIICKHESS	2-layers	55 mm (15/40 mm)
		65 mm (25/40 mm)
	I	AK-01 plus (15/25 mm)
Edga dasign		AK-01 plus (25/25 mm)
Edge design		SK-04 plus (15/40 mm)
		SK-04 plus (25/40 mm)
		14.7 (25/25 mm)
	macro plus	16.0 (25/40 mm)
		10.5 (15/25 mm)
		14.7 (25/25 mm)
	fine plus	11.8 (15/40 mm)
W-:		16.0 (25/40 mm)
Weight kg/m²		10.1 (15/25 mm)
	superfine	13.6 (25/25 mm)
	plus	11.4 (15/40 mm)
		14.9 (25/40 mm)
	micro plus	17.3 (25/25 mm)
	plano plus	18.6 (25/40 mm)
ABZ General Building	Approval: Z-23.15-1562	2
	ding to EN 13501-1: B-s e plus also available in	



- HERADESIGN® fine plus  $\bigcirc$   $\alpha_{\rm w}$  up to 0.85 *NRC* = up to 0.85
- HERADESIGN® superfine plus  $\alpha_{\rm w}$  up to 0.95 *NRC* = up to 0.95
- HERADESIGN® micro plus
- HERADESIGN® plano plus
- $4 \quad \alpha_{\rm w}$  up to 0.35 *NRC* = up to 0.40



suspended with acoustic lining







# We'll find the right acoustic solution for your well-being

Take advantage of the many applications of HERADESIGN® products and their outstanding mounting systems Whether it's the HERADESIGN® ceiling or wall designs, or the standard or special installation systems with elaborate system accessories.









### Baffles – when ceilings are to remain visible

There are rooms that require acoustic solutions, but where the entire ceiling cannot be lined. This may be due to ceilings with concrete cores or because of technical installations running along the ceiling, or simply for architectural reasons. HERADESIGN® baffles are ideal for all these cases! Baffles are single 2 (HERADESIGN® Baffle basic) or 3-layer (HERADESIGN® Baffle aluDesign) acoustic units with wood wool acoustic cover layers on both sides. In contrast to the 2-layer model, the 3-layer baffle has an additional mineral wool core. The combination of wood wool and mineral wool yields outstanding absorption values in a wide frequency range. Thanks to their special shape, baffles create unique design options, which is why they are also very popular as design elements in schools or public buildings.

- Specific acoustic solutions for areas where ceilings are to remain visible
- High sound absorption properties
- Different sizes, surfaces and frame designs





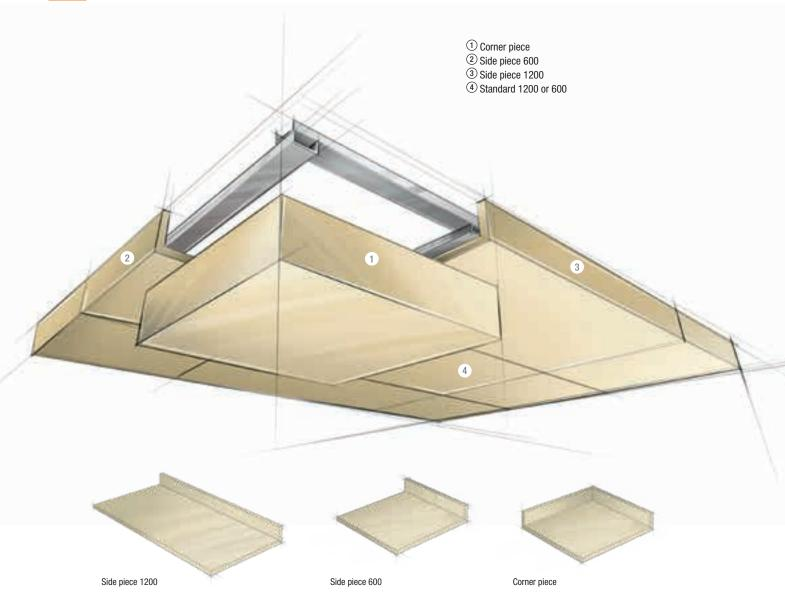




 $\ensuremath{\textcircled{1}}\ensuremath{\textcircled{2}}\ensuremath{\textcircled{3}}$  Rhein-Waal University, Kleve, Germany, HERADESIGN® superfine







### Ceiling rafts

HERADESIGN® ceiling rafts have been designed especially for large rooms with individual communication islands. They provide individual optimisation of acoustics, which considerably improves speech intelligibility and concentration. However, ceiling rafts are more than simply acoustic solutions: the unique wood wool appearance of the surface texture also makes visually appealing and unusual design options possible.

HERADESIGN® ceiling rafts are also highly recommended as an additional sound absorption measure. Thanks to their fast installation, the acoustics and ambience in the room can be improved without the need to re-install or exchange the whole ceiling. Furthermore, ceiling rafts enable segmentation of areas in the same room without having to erect dividing walls or partitions. This saves on costs and space.

- Individual optimisation of acoustics
- Design possibilities
- Flexible application
- Also available in kit form



### Holding profiles

It is not only the ceiling that makes a room perfect; you can give a room a special effect by mounting an acoustic wall solution. Take advantage of the many applications of **HERADESIGN®** products and their respective mounting systems.

- Easy and quick installation thanks to coordinated system components
- For mounting on walls and ceilings
- High stability due to continuous main and edge profiles
- Aluminium holding profiles for high-grade concealed systems





### Installation

The impressive appearance of a HERADESIGN® acoustic solution always depends on two factors: the acoustic panel itself and good workmanship. Knowing exactly what to do results in a quick, easy and clean installation of the panels to the building owner's satisfaction.





## Installation types

- Screw mounting onto wood laths
- Screw mounting onto CD sections
- Suspended ceiling with visible T-sections
- Suspended ceiling with concealed T-sections
- Wall mounting with HERADESIGN® holding profiles



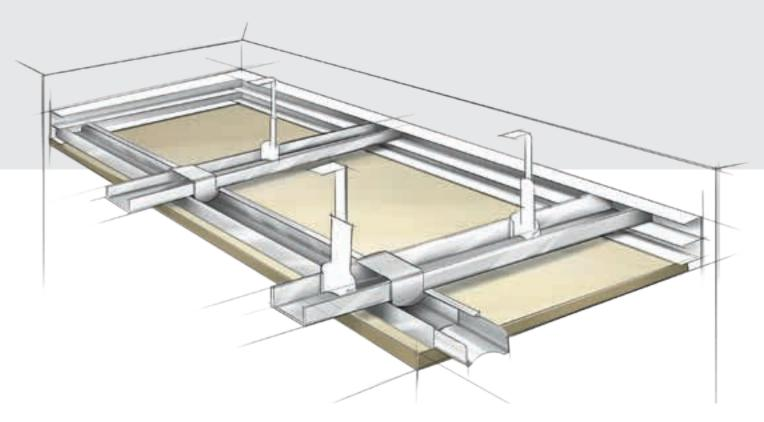






# System B Screw mounting onto CD profiles

Design that is impact resistant with 25 and 35 mm thick panels



#### Technical notes (for both assembly types):

Impact resistant design for ceilings and walls according to DIN 18023/Part 3 or EN 13964, Annex D At least 3 screws per panel width and support

Max. distance of screws: < 315 mm

Centre distance: cross profiles/main profiles 600/625 mm

main profiles/basic profiles 900 mm (vernier hanger)

Size of cross and main profiles: > 60 x 30 mm

Size of profiles: 60/27/0.6 mm

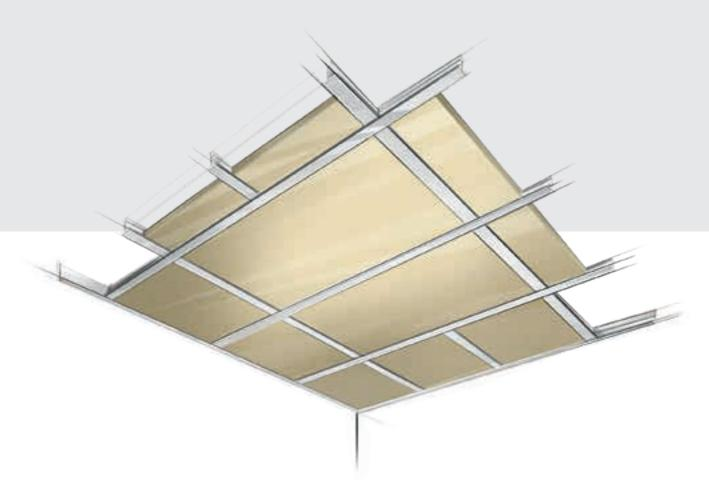
Recommended panel thickness: 25 mm for ceilings, 35 mm for walls (except: Product Range A2)

 $\mbox{HERADESIGN}^{\mbox{\tiny 0}}$  products are available with AK-01 edge design.



### System C

### Suspended ceiling with exposed T-profiles



#### Technical notes:

 $15\ \text{mm}$  thick products are only available as standard in the sizes  $600/600\ \text{or}\ 625/625\ \text{mm}$ .

The panel dimensions are smaller than the grid dimensions.

The SK-04 edge design, thicknesses of 25 and 35 mm, is undercut on the back.

Different El 30 or F 30 constructions are possible and have been tested.

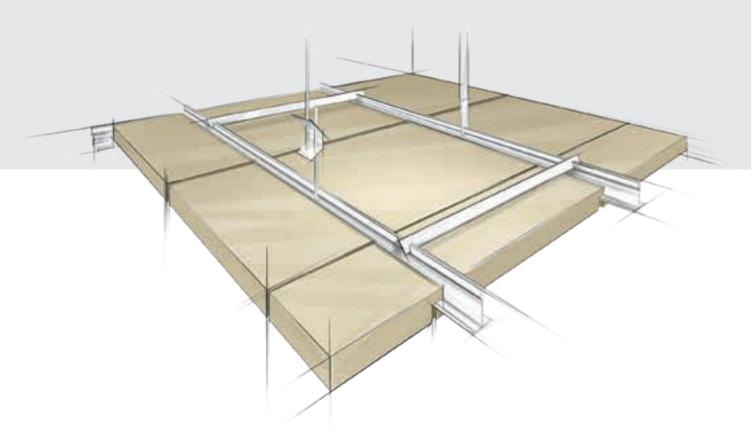
Take into consideration the minimum suspension heights (see HERADESIGN® Installation Guide).

HERADESIGN® plus products are available with SK-04 edge design.

Knauf AMF is not a kit provider in terms of DIN-EN 13964.



# System A Suspended ceiling with concealed T-profiles



#### Technical notes:

Spacers must be used for cross bracing of the system – max. distance 1200 mm.

Panel dimensions are only available for grid dimensions 600.

The VK-09 edge design is available in the thicknesses of 25 and 35 mm.

Special formats only on request – max. length 1800 mm.

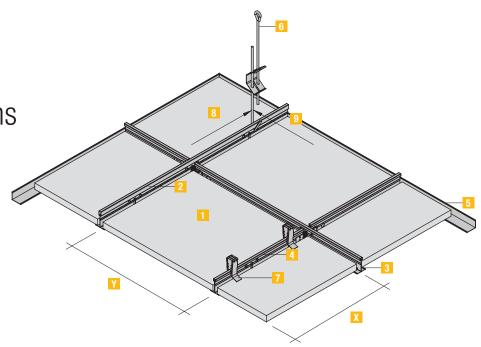
The VK-10 and VK-10/5 edge designs are only available in the thickness of 35 mm.





AMF VENTATEC® and DONN® — grid systems and substructures from Knauf AMF

Acoustic ceiling tiles, substructure and grid from one source guarantee quality, system safety, time savings and cost benefits.



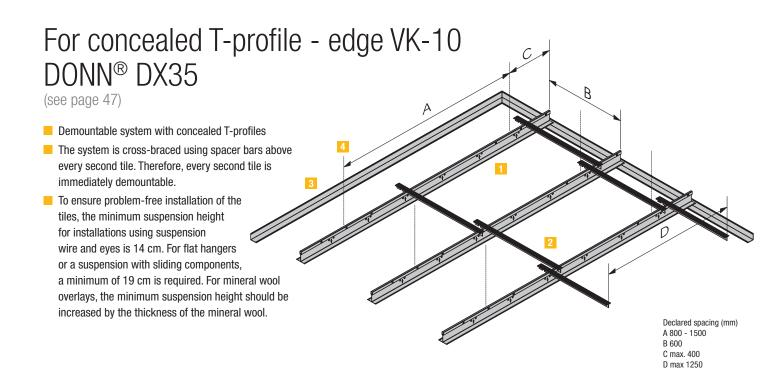
System **©**Exposed system, tiles demountable

Required materials for System () (per m²)											
X	Module size in mm	600 x 600	625 x 625	600 x 1200	625 x 1250						
1	AMF-mineral tiles	piece	2,78	2,56	1,39	1,28					
2	T-main profile T24/38-3600 or 3750	lin. m.	0,84	0,80	0,84	0,80					
3	T-cross profile T24/33 -1200 or 1250	lin. m.	1,67	1,60	1,67	1,60					
4	T-cross profile T24/33 -600 or 625	lin. m.	0,84	0,80	_	-					
5	RWL perimeter trim	lin. m.	0,60	0,60	0,60	0,60					
6	SoS quick hanger with upper loop or alternative	piece	0,67	0,67	0,67	0,67					
7	Spring clip DFK (optional)	piece	5,56	5,12	2,78	2,56					
8	Hanger centres	m	1,25	1,20	1,25	1,20					
9	Main profile centres	m	1,20	1,25	1,20	1,25					

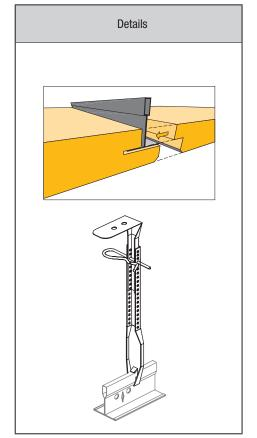
Grid systems for System ☐ (per m²)										
	VENTATEC® Performance T24	Joggled version								
AMF VENTATEG°	VENTALEC PERIORMANCE 124	Butt-cut version								
	VENTATEC® Performance - HIGH T24	Joggled version								
	VENTALEC - Performance - night 124	Butt-cut version								
	VENTATEC® Performance T15	Butt-cut version								
	DONN® DX3 - DX24	System with 24 mm exposed area								
DONN <sup>®</sup>	DONN® KB - DX24	Corrosion protected system with 24 mm exposed area								
DONN	DONN® DX Fineline	Fine profile with 6.5 mm shadow gap								
	DONN® DX15	System with 15 mm exposed area								







System A Concealed System, tiles demountable



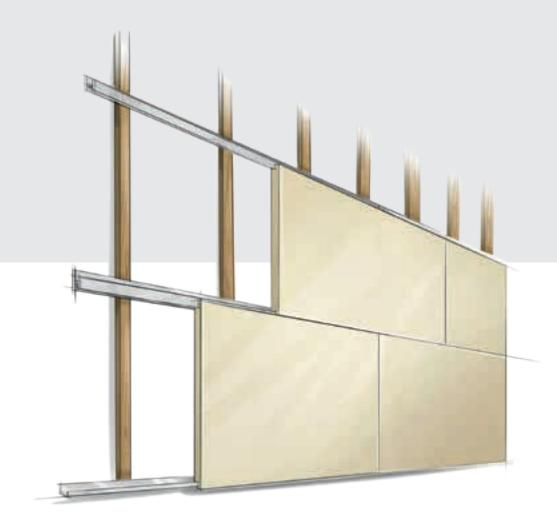
Required material for System ⚠ (per m <sup>2</sup> ceiling area) 1)										
No.	Description	Article No.	Module 600 x 600	Module 600 x 1200						
1	Main runner	DX35 XH 370 W	1.70 m	1.70 m						
2	Spacer bar		0.70 m	0.70 m						
3	Wall angle		0.40 m	0.40 m						
4	Hanger		1.35 pieces	1.35 pieces						
<sup>1)</sup> All figures are approximate without allowing for waste										

Main runner centres	600 mm	600 mm				
Hanger centres A (mm)	Module 600 x 600	Module 600 x 1200				
800	30.0	30.0				
1000	30.0	30.0				
1200	22.6	22.9				
Note: The load per m² must be distributed evenly (no extra point loads permitted). The deflection in accordance with class 1 (L/500) of EN 13964 is according to the load, assuming the substructure is installed as shown in the drawings.						



### Wall mounting with HERADESIGN® holding profiles

High-grade grid mounting system with concealed sections



#### Technical notes:

Impact resistant design with 35 mm thick panels

Main and edge profiles are available in the lengths 3000 and 1500 mm.

Mounting on wood laths or as a high-grade grid mounting system with concealed aluminium sections possible.

Panel dimensions only available in the sizes 1200/600 and 600/600 mm.

The SY-02 edge design is available in the thicknesses of 25 and 35 mm.

Not suitable for indoor swimming pools.

Follow the installation instructions!

Concealed installation with HERADESIGN® holding profiles is also an alternative for ceiling applications.







### Processing information and installation instructions

HERADESIGN® acoustic panels are delivered to the building site carefully packed and quality tested. However, a high-quality ceiling or ceiling design also depends on exact processing and suitable working environment. Only careful work and high product quality standards ensure an excellent result.



#### Material and humidity

Due to the organic nature of wood as a component in HERADESIGN® panels, minor deviations in size cannot be ruled out. Particularly in strongly fluctuating humidity, the panels may shrink or swell to a small degree.

#### Production tolerances:

For nominal sizes (length/width/thickness):  $\pm$  1 mm,

For lengths over 1250 mm: length  $\pm$  2 mm;

width/thickness  $\pm$  1 mm

Final shrinkage in a standard climate of 23° C and 50% rel. humidity:

Change of length: max.  $\pm$  1% Change of width: max.  $\pm$  3%

#### Colour and texture

Due to the organic nature of the raw materials magnesite and wood, differences in colour and texture may occur. The direction of installation (ideal grain direction), marked by an arrow on the back of the panel, must be observed for square panels.

Compared to standard products, A2 products have a more random surface texture. Acoustic panels with the fibre textures *macro, superfine, fine, fine A2* and *superfine A2* can also be painted many times without losing their outstanding sound absorption properties.

#### Colour quality

Interior emulsion paint is used for colouring HERADESIGN® acoustic panels in standard white, while silicate paints based on potassium silicate with an organic binding agent additive are used for colouring HERADESIGN® acoustic panels in natural tones, pastel colours or solid colours. For applications with constant relative humidity between 80% and 90% the paint should be used with a BFA additive.

For sheltered external applications, exterior paint must be used.

#### Storage and installation conditions

The installation of HERADESIGN® acoustic panels is part of dry work and interior decorating and may only be carried out under controlled humidity and temperature conditions. All dust-producing construction measures must be completed before starting installation. It must no longer be possible for moisture or rain water to penetrate. Furthermore, before starting installation work, a closed building envelope has to be ensured and all screed work and internal plastering must have been completed at least 14 days previously. Only install panels in rooms where the following conditions are assured:

For heated or air-conditioned rooms: maximum relative humidity 75%, temperature at least + 7° C.

For unheated rooms: maximum relative humidity 85%, temperature at least + 5 °C.

Conditioning and acclimatisation: The panels need to be stored with the packaging removed for at least three days in the room where they are to be installed, and under the same climatic conditions as when the room will be in use (including where heating and air conditioning are used).

The maximum installation moisture of the **HERADESIGN®** acoustic panels must not exceed 15% by weight.

#### Application limits

**HERADESIGN®** acoustic panels are suitable for applications up to a constant relative humidity of 90%.



Extensive detailed information on system structures, certificates and assembly can be found at www.heradesign.com and in the HERADESIGN® Installation Guide.














## System edges

The HERADESIGN® acoustic panels can be supplied with different edge designs to correspond to the architectural concept and the planned installation type. This way, HERADESIGN® acoustic panels can be used for almost all common suspension systems and installation methods.

Abbreviation	Design	Description of the edge	HERADESIGN® macro <sup>7</sup> 1 HERADESIGN® fine		HERADESIGN® <i>superfine</i>			HERADESIGN® <i>micro</i>		HERADESIGN® plano 7) 9)	HERADESIGN® fine A2		HERADESIGN® superfine A2		Recommended section width 8)	Comments	Grid dimensions <sup>2)</sup>	Panel dimensions		
		System B	25	15	25	35	15	25	35	25	35	25	15	25	15	25	mm		L/W (mm)	L/W (mm)
			:	Syst	em (	edge	es: s	scre	w m	oun	ting	1								
GK		straight edge on all sides	•	•	•	•	•	•	•	-	_	-	•	•	•	•	60	1) 3)	600/600 625/625 1200/600 1250/625	600/600 625/625 1200/600 1250/625
AK-00		bevelled on long sides, 5 mm bevel, straight edge on the face side	•	•	•	•	•	•	•	•	•	-	•	•	•	•	60	3)	600/600 625/625 1200/600 1250/625	600/600 625/625 1200/600 1250/625
AK-01		edge bevelled on all sides, 5 mm bevel	•	•	•	•	•	•	•	•	•	•	•	•	•	•	60	3)	600/600 625/625 1200/600 1250/625	600/600 625/625 1200/600 1250/625
AK-02 /5	<u> </u>	straight edge with shiplap on all sides, 5 mm joint width	•	-	•	•	-	•	•	•	•	-	-	•	-	•	60	3)	600/600 625/625 1200/600 1250/625	600/600 625/625 1200/600 1250/625
AK-02 /10		straight edge with shiplap on all sides, 10 mm joint width	•	-	•	•	_	•	•	•	•	-	-	•	-	•	60	3)	600/600 625/625 1200/600 1250/625	600/600 625/625 1200/600 1250/625
AK-02 /20	<b>/</b>	straight edge with shiplap on all sides, 20 mm joint width	•	_	•	•	-	•	•	•	•	-	_	•	_	•	60	3)	600/600 625/625 1200/600 1250/625	600/600 625/625 1200/600 1250/625
AK-03	<b>7</b>	shiplap on all sides with bevelled edge, 5 mm bevel, 20 mm joint width	•	_	•	•	1	•	•	•	•	-	-	•	-	•	60	3)	600/600 625/625 1200/600 1250/625	600/600 625/625 1200/600 1250/625
		System edges: HERADE	SIGN	® Ex	cpos	ed (	Grid	Sys	tem	24/	38,	inse	ertic	n in	stal	latio	n			
			25	15	25	35	15	25	35	25	35	25	15	25	15	25	mm		L/W (mm)	L/W (mm)
SK-04		straight edge on all sides	•	•	•	•	•	•	•	•	•	•	•	•	•	•	24	2) 4)	600/600 625/625 1200/600 1250/625	594/594 619/619 1194/594 1244/619
SK-05		straight edge with shiplap on all sides	•	_	•	•	_	•	•	•	•	-	_	•	-	•	24	2)	600/600 625/625 1200/600 1250/625	594/594 619/619 1194/594 1244/619
SK-06		shiplap on all sides with bevelled edge, 5 mm bevel	•	_	•	•	-	•	•	•	•	•	_	•	-	•	24	2) 4)	600/600 625/625 1200/600 1250/625	594/594 619/619 1194/594 1244/619
		System edges: HERADES	SIGN	® Co	nce	aled	Gri	d Sv	/ste	m 3	5/38	8. sli	ide-	in ir	stal	latio	on			
	_	System A	25	15	25	35	15	25	35	25	35	25	15	25	15	25	mm		L/W (mm)	L/W (mm)
VK-09		grooved and bevelled on all sides, 5 mm bevel Note: The system can't be disassembled!	•	-	•	•	-	•	•	•	•	•	•	•	-	•	35	3) 5)	600/600 1200/600	600/600 1200/600
VK-10		grooved on long sides and bevelled on all sides, 5 mm bevel Note: The system can be disassembled!	_	_	-	•	_	-	•	-	•	-	_	-	-	-	35	2) 3) 5)	600/600 1200/600	600/615 1200/615
VK-10 /5		grooved on long sides and straight edge on all sides with 5 mm bevel all round Note: The system can be disassembled!	-	-	_	•	- 1	1	•	-	•	-	_	_	_	_	35	2) 3) 5)	600/600 1200/600	600/615 1200/615
		System ed	lges:	SDE	cial	ins	talla	tion	(sn	ecia	l se	ctio	ns)							
		System S	25	15	25	35	15	25	35	25	35	25	15	25	15	25	mm		L/W (mm)	L/W (mm)
SY-02		for HERADESIGN® holding profiles, grooved on long sides and bevelled on all sides, 5 mm bevel	•	-	•	•	-	•	•	•	•	•	-	•	-	•	35	3)	600 625	600/600 625/625 1200/600 1250/625
SY-03		for <b>concealed top hat sections</b> straight edge on all sides with 5 mm bevel all round	•	-	•	•	-	•	•	•	•	-	-	•	-	•	12	2) 4)	600/600 625/625 1200/600 1250/600	600/595 625/620 1200/595 1250/620
SY-08		for visible top hat sections straight edges on long sides, bevelled edges on the face side	•	-	•	•	-	•	•	•	•	-	-	•	-	•	20	2) 4)	620 645	600/595 625/620 1200/595 1250/620

<sup>1)</sup> The straight edge is not an exposed edge: only produced at the request of the customer (max. panel width 600 mm).
2) The billing dimensions or the ordering dimensions are always the grid dimensions.
3) Installation pattern in cross joints requires careful installation, because four panel edges have to meet at one point.

<sup>4)</sup> The panel dimensions are smaller than the grid dimensions.

5) Special formats only on request. For lengths of over 1800 mm, please contact customer services.

6) Products of 15 mm thickness are only available in the sizes 600/600 or 625/625.

<sup>7)</sup> Panel width max. 600 mm.

<sup>7)</sup> Faire Wild in Mac. Good Infl.: 8) For screw mounting, the section width also applies to the wooden substructure. 9) For HERADESIGN® plano, the bevel at the AK-01, SK-06, VK-09, SY-02 edges is only 3 mm.





"We are designing with HERADESIGN® acoustic solutions,

### because good room acoustics have to be seen!"

Anton Mang / Wollmann & Mang, Munich, Germany

"I use HERADESIGN® acoustic panels in my projects all the time.

They have a special surface effect Combine ecology, sound absorption and design in a unique way."

Eberhard Lämmle, independent architect, Vaihingen, Germany

SOMAA. likes planning with HERADESIGN® products, because they can be used in a variety of innovative ways. "Our craftsmen like working with HERADESIGN® products, because the material is USEr-friendly and simple. Our building owners appreciate HERADESIGN®, because the product is both ecological and economical at the same time."

Hadi A. Tandawardaja, architect, SOMAA. – Society for Architecture and Design









### Service, Support, Logistics – Centre of expertise in Europe and on-site sales networks worldwide



Knauf AMF GmbH & Co. KG Elsenthal 15, 94481 Grafenau Germany

Tel.: +49 8552 422-0 Fax: +49 8552 422-32

info@knaufamf.com www.knaufamf.com

The acoustic ceiling specialist Knauf AMF, with its global sales and service network, offers on-site, solution orientated and timely advice for architects, specialist contractors, distributors and developers.

With us, you are always a ceiling solution ahead!

No responsibility or liability is accepted for the accuracy of the information provided. Subject to change without prior notice.

08/2018

Knauf AMF Deckensysteme GmbH 9702 Ferndorf 29 Austria

Tel.: +43 4245 2001-0 office@heradesign.com www.heradesign.com

Knauf AMF GmbH & Co. KG Metallstraße 1, 41751 Viersen

Germany Tel.: +49 2162 957-0 info@knaufamf.de

Knauf AMF Plafonds et Systèmes 9, rue des Livraindières, 28100 Dreux France

Tel.: +33 237 3850-50 info@knaufamf.fr

Knauf AMF Ceilings Ltd.

1 Swan Road, South West Industrial Estate, Peterlee, Co. Durham, SR8 2HS Great Britain

Tel.: +44 191 5188600 info@knaufamf co uk